

Steel Founders' Society of America

2023 Industry Market Forecast



Marketing Committee Role

The function of the Marketing Committee is to **broaden the market for and promote the use of steel castings** by investigating and developing new markets, developing and implementing an effective marketing program, and communicating the advantages of steel castings to present and prospective consumers in an effective manner.

To carry out its mission, the committee maintains liaison with other committees of the Society through the staff, identifies technical, business and market topics of interest to customers and SFSA members, directs development of the material and delivery of the information. The committee develops the deliverables for the marketing program such as messaging, competitive input, target market, and specific planning, The committee also performs related market research to help guide the work of the Society and **prepares** each year for the Society an annual forecast of steel casting demand.....

Properties/Chemistry	By Standard	By Alloy Family	By Microstructure	By UNS	By Wrought Equivalent
Mechanical ———					
mechanical prope You can search te	rties specified for nsile strength (U	a grade in a standa TS), yield strength (ard to have a match res	sult. , and rupture	lue(s) must be equal to or he strength in Metric (SI) or In
Hardness BHN		HBW		HRC	
Tensile strength ksi	or MPa				
Yield strength ksi	or MPa				
Elongation%					
Reduction in area%					
Impact Foot-pounds	or Joul	es			
Impact test temperatu	ıre in °F	or °C			
Stress rupture test ks	i or MI	Pa			
100 hour runture test	MDo	at tamparatura in	°C		

		luded in the search algorithm. To see g to the other tabs e.g. By Standard)	these "Other" ele
AI%	As%	Ba%	Bi%
396	C%	Co%	Сг%
	Mn%	Mo%	N%
	Ni%	P%	S%
	Se%	Si%	Sn%
	Ti%	V%	W%


of wt% of elements specified for a grade in a standard to have a match result.











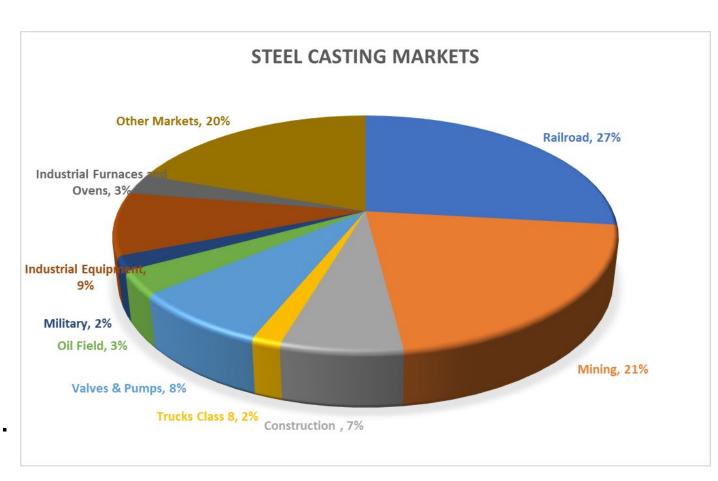
Customer Education Resources

- Member Directory
- Free SFSA Publications
- Online Specs./Stds. Tool
- Customer Webinars
- White Papers
- Foundry Glossary
- New Steel Casting Design Videos
- Handbook Supplement 6 Update
- Steel Casting NDT Methods



Forecast Process

- Segmented primary markets
- Identified key customers and users in each market
- Analyze customer top line sales
- Market survey to members
- Leverage customer associations
 - Pumps, Valves, Rail, Equip. Mfg.
- Review analyst reports





Steel Markets Survey

SFSA Markets	Steel Casting Examples
Rail/Transit	frames, couplings, bolsters, track components
-	
Mining - Equipment	axle housing, frame components, suspension, gear case
Mining - Consumables	G.E.T., liners, hammers, grate plates, cement and aggregate components
Construction Equipment	axle components, sprocket, end caps, transmission housing
Truck - Class 8	suspension brackets, brake components, axle spindles, fifth wheels
Pump	housing, impeller, covers, bowls
Valve	strainer bodies, bonnets, butterfly valves
Oil & Gas	port adapters, brackets, levers, slip linkages
Military	ground vehicle and maritime components
Industrial Furnace and Oven Mfg.	Furnace, heat treat, steel mill components - rollers, links, baskets
Industrial Machinery	Industrial equipment parts - pulp & paper, food, shotblast - plates, wheels, sprockets, flanges
	OTHER MARKETS
Agricultural Implement Manufacturing	Agricultural Products - Hitch Links, Sprockets
Electric Power Generation	Power Generation - Coreforms, deflector blocks
	Aerospace bearing supports, combustor cases, compressor cases, exhaust diffusers, stationary
Aerospace Product and Parts Manufacturing	inlet guides, swirlers
Engine, Turbine, and Power Transmission	
Equipment	Turbine engine - compressor cases, combustor basket
Special Die and Tool Manufacturing	Dies, Tooling, fixtures



Market Segments – Annual Production

Market	Industry	% of total market prod.	SFSA Members	% of Industry Production
Railroad	267,000	27%	53,400	20%
Mining	243,900	24%	147,000	60%
Valve and Pump	82,700	8%	45,700	55%
Oil & Gas	31,700	3%	18,800	59%
Construction	69,600	7%	14,500	21%
Trucks	16,000	2%	3,700	23%
Military	21,900	2%	15,000	68%
Industrial Equip.	95,200	9%	35,600	37%
Industrial Furn.	23,400	2%	14,000	59%
Other Industrial	152,000	15%	79,700	52%
Total	1,003,400		427,400	43%

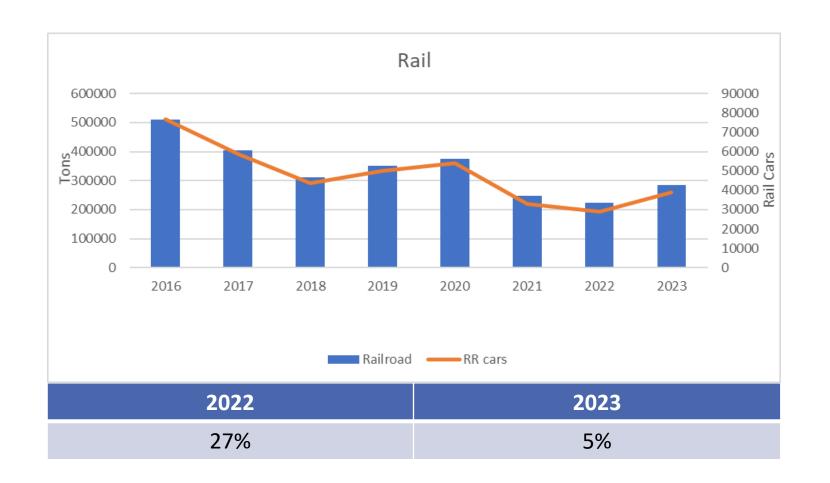


Total Steel Castings Market





Rail Forecast





Projected Car Deliveries

2022 - 39,000

2023 – 41,000

2024 - 37,000



% change from prior year

Railroad	2020	2021	2022	2023
Railroads (sales)	-9.2%	11.9%	14.4%	2.6%
Equipment (sales)	-21.5%	-2.8%	57.5%	12.2%
SFSA Forecast (tonnage)	-41%	15%	27%	5%

Note: Customer market data is percentage change in sales, SFSA forecast is percentage change in tonnage.



Mining Forecast





Equipment

• 2022 Projection – up 20%

Consumables

• 2022 Projection – up 26%

- Strong aggregate and mining environment, slowing growth into 2023
- Commodity price stability



% change from prior year

Mining	2020	2021	2022	2023
Mines (sales)	3.4%	38%	-7.1%	-4.1%
Equipment (sales)	-13.1%	9.9%	19.8%	6%
SFSA Consumables (tonnage)	-15%	6%	26%	4%
SFSA Equipment (tonnage)	-30%	10%	20%	2%



Construction Forecast





- OEM Forecasts
- Interest-rate sensitive market
- 2023 new order decline due to pullback in residential construction.



% change from prior year

Construction	2020	2021	2022	2023
Equipment (sales)	-13.1%	16.9%	15.7%	5%
SFSA Forecast (tonnage)	-25%	15%	5%	7%



Truck Forecast





Class 8 Production Forecast

- '21 260,500
- '22 296,000
- '23 310,000
- Pent-up demand due to OEM supply issues

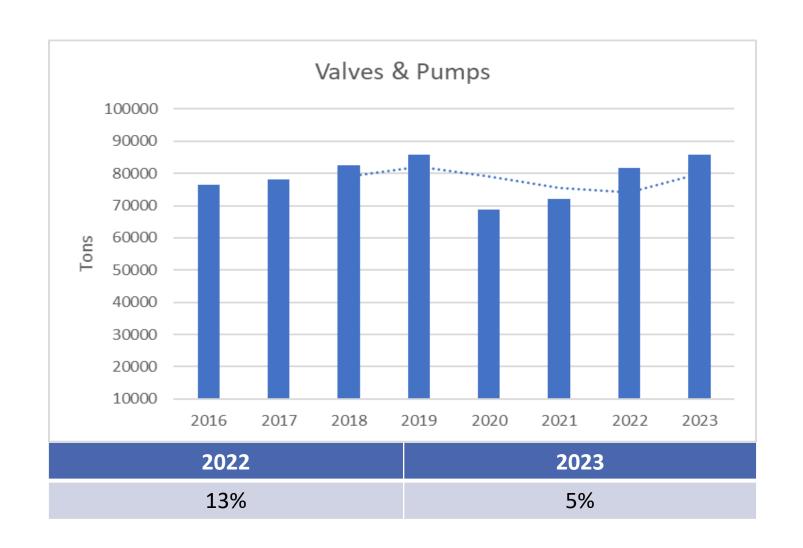


% change from prior year

Trucks	2020	2021	2022	2023
Manufacturers (sales)	-22%	21.6%	23.1%	1.3%
SFSA Forecast (tonnage)	-42%	30%	15%	5%



Pump and Valve Forecast





Projected 2022 vs. 2021 Tonnage

- Pumps 5%
- Valves 22%
- Softening Demand
- Extended Lead Times
- Baird Process Control Survey
 - 0%-5% Growth in '23

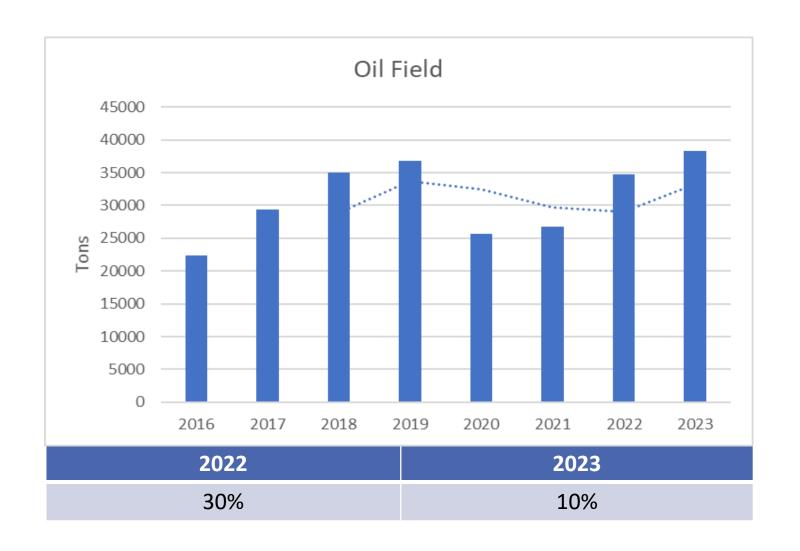


% change from prior year

Pumps and Valves	2020	2021	2022	2023
Manufacturers (sales)	-10.5%	8.3%	11.5%	6.3%
SFSA Forecast (tonnage)	-20%	5%	13%	5%



Oil Field Forecast





- Push for refining capacity increase
- Regulatory environment and price volatility are concerns for limiting investment
- ITR 12MMA rise will persist through at least end of 2024



% change from prior year

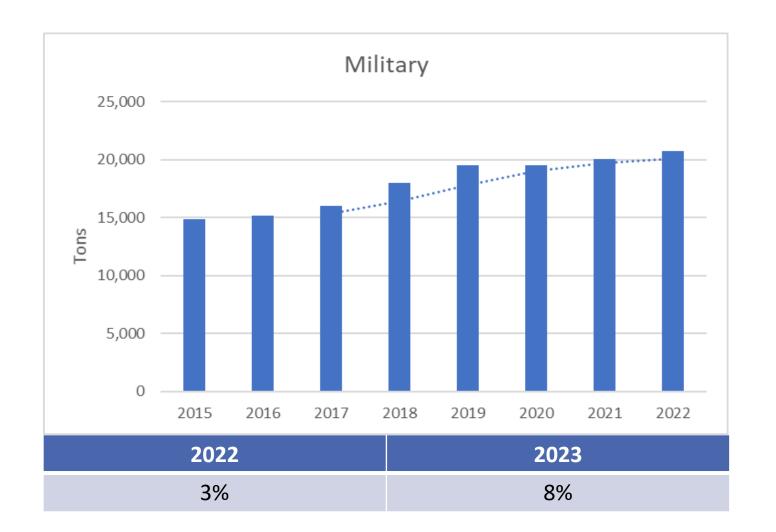
Oil Field	2020	2021	2022	2023
Manufacturers (sales)	-21%	-11%	20.8%	11.1%
SFSA Forecast (tonnage)	-30%	7%	30%	10%



Military Forecast







	Ground Systems	Maritime Systems
FY22	\$12.3B	\$34.6B
FY23	\$12.6B	\$40.8B

- Defense Spending Increase
- Navy Build Demand
- Military Assistance to Ukraine

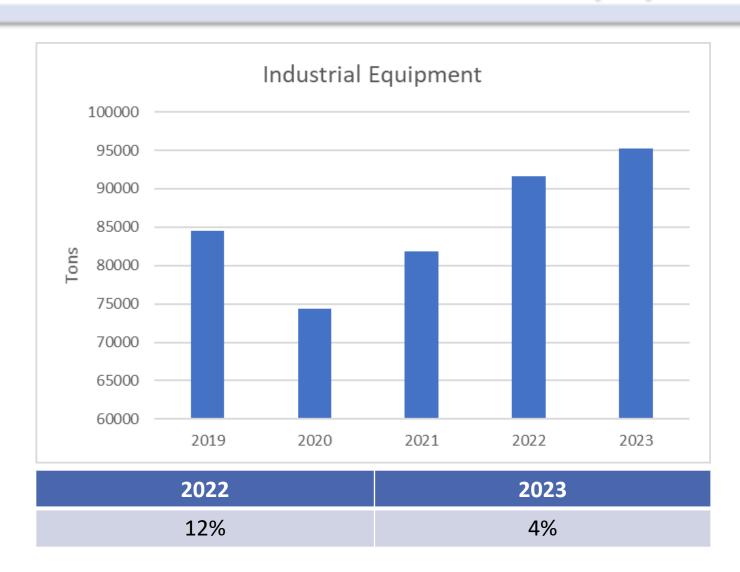


% change from prior year

Military	2020	2021	2022	2023
Ground Systems (sales)	-3.6%	2.1%	3.9%	5.9%
Naval Systems (sales)	1%	1.6%	6.5%	5.3%
SFSA Forecast (tonnage)	0%	10%	3%	8%



Industrial Equipment Forecast



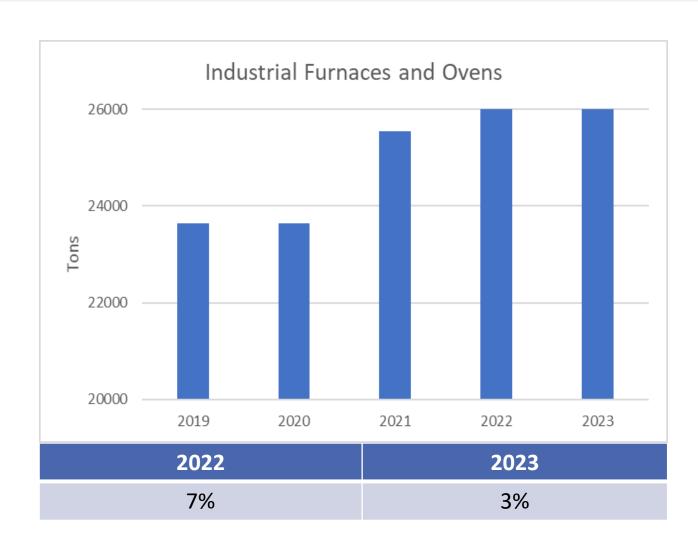
Industrial equipment parts - pulp & paper, food, shotblast - plates, wheels, sprockets, flanges

ITR Forecast – US Machinery New Orders

- '22 9%
- '23 3.5%
- Labor Shortage Driving Automation
- Softening Economy Tempers Demand



A Industrial Furnace and Oven Mfg. Forecast

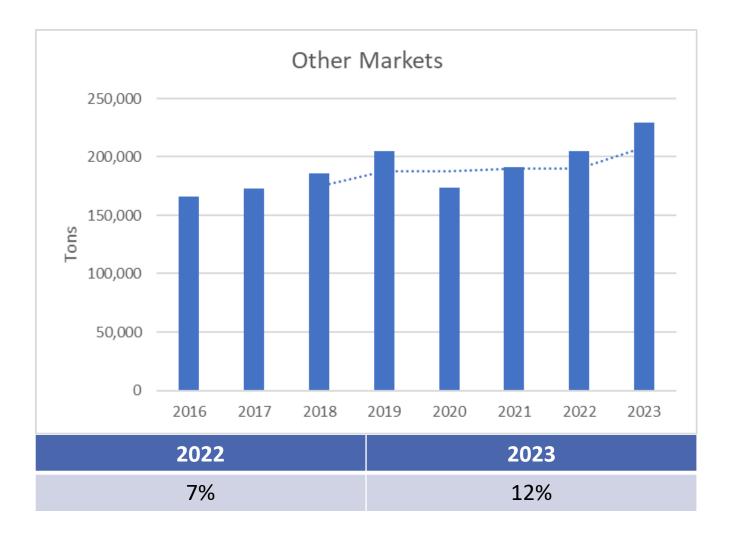



Industrial Process Ovens, Induction Heating, and Kilns - furnace, heat treat, steel mill components - rollers, links, baskets

- Steel Mill Expansion
- Reduced Foreign Competition



Other Markets Forecast



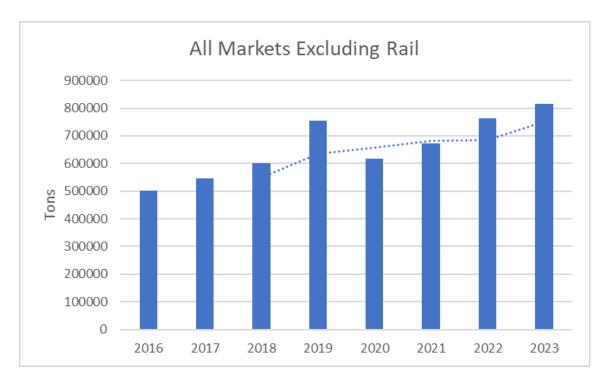






Forecast Summary





2022	2023
17%	6%

2022	2023
13.5%	7%